

TERENCE G. CROWTHER



RAHNAMA
P R E S S

@RAHNAMAPRESS
WWW.RAHNAMAPRESS.COM

UP AND AWAY IN ENGLISH



Workbook

LEVEL

5

OXFORD UNIVERSITY PRESS





Simple Past Tense


May went to a fair yesterday. What happened at the fair? Complete the sentences.

skip laugh play balance clap sneeze surprise lift

1 A man played the violin.



2 A man _____.




3 A bear _____ the audience.



4 A woman _____ her pies.



5 A strong man _____ a car.



6 May _____ at the clown.



7 The audience _____.



8 A monkey _____ rope.



Past Tense

A. Jimmy helped his mother a lot this month. Look at the calendar.
Match the phrases.

| | Sunday | Monday | Tuesday | Wednesday | Thursday | Friday | Saturday |
|---------------|--------|--|--|--|---|--|--|
| TWO WEEKS AGO | 10 | 11 | 12 | 13 | 14  | 15 | 16 |
| LAST WEEK | 17 | 18 | 19  | 20 | 21  | 22  | 23  |
| THIS WEEK | 24 | 25  | 26  | 27  | 28  Today | 29 | 30 |

- | | | |
|-------------------|---|----------------------|
| 1. yesterday | • | • cook breakfast |
| 2. two days ago | • | • water plants |
| 3. two weeks ago | • | • vacuum living room |
| 4. last Saturday | • | • bathe Ronnie |
| 5. three days ago | • | • mop floor |
| 6. this morning | • | • wash dishes |
| 7. last Tuesday | • | • fold clothes |
| 8. last Friday | • | • clean kitchen |

B. Look at the activity above. Make sentences.

- Yesterday, he vacuumed the living room.
- Two days ago,
-
-
-
-
-
-



Past Tense

A. Change the verbs into the past tense.

1. dig → dug
2. forget → _____
3. think → _____
4. become → _____
5. keep → _____
6. bite → _____
7. hide → _____
8. speak → _____
9. catch → _____
10. hurt → _____


B. Look at the past tense of the verbs above. Then find the words in the puzzle below.





Past Tense

A. Look at the picture and read the story. Underline the false sentences.



Last weekend, May and Keri went to Big Mountain Park. They wore shorts and T-shirts. They took their bicycles with them. They ate sandwiches for dinner. They drank soda with their dinner. After dinner, they made a fire. They played cards together. Then they slept in their beds.

B. Look at the activity above. Change the underlined sentences to negative sentences.

1. They didn't wear shorts and T-shirts.
They wore long pants and sweatshirts.
2. _____
They ate hamburgers for dinner.
3. _____
They read comic books together.
4. _____
They slept in their sleeping bags.



Past Tense

A. Connect and answer the questions.

1. Did Davy look for rocks?

No, he didn't.

2. Did Kenny and Keri play volleyball?

3. Did Jimmy take photographs?

4. Did Sandy read a book?



B. Write the questions and answers.

1. Charlie/play with a ball

Did Charlie play with a ball?

No,

2. May/listen to the radio

3. Kenny and Keri/read books





Past Progressive Tense

Make sentences.

- 1 Sandy/listen/the radio



Sandy was listening to the radio for two hours.

- 2 Charlie/build/a sand castle




- 3 Davy/look for/shells



- 4 Keri and Kenny/play/a game



- 5 Jimmy/take/photographs



UP AND AWAY IN ENGLISH

Up and Away in English is a six-level course for children that offers a traditional approach and a comprehensive grammar-based syllabus.

It features a simple format and engaging, amusing characters that appear in all six levels.

Each level of *Up and Away in English* includes Student Book, Workbook, Teacher's Book, Cassette, and Readers. A set of Picture Cards is also available.

The course can be supplemented with *Up and Away in Phonics*, a series of six Student Workbooks and Cassettes covering basic phonics instruction.

Oxford University Press

ISBN 0-19-434979-9



9 780194 349796