

CAMBRIDGE



RAHNAMA
P R E S S

@RAHNAMAPRESS
WWW.RAHNAMAPRESS.COM

SUPER Minds

Workbook 4

Herbert Puchta

Günter Gerngross

Peter Lewis-Jones

Contents



RAHNAMA
P R E S S

@RAHNAMAPRESS
WWW.RAHNAMAPRESS.COM

| | | |
|---|--------------------------|-----|
| | Well done, Ben and Lucy! | 4 |
| 1 | In the museum | 10 |
| 2 | The world around us | 22 |
| 3 | Danger! | 34 |
| 4 | Two return tickets | 46 |
| 5 | Police! | 58 |
| 6 | Mythical beasts | 70 |
| 7 | Orchestra practice | 82 |
| 8 | In the planetarium | 94 |
| 9 | At the campsite | 106 |
| | My Super Mind | 118 |

Well done, Ben and Luc

1 Look at the pictures and letters. Write the words.



greathophopr
photographer



routjailns



pcomeiorhn



dabn



mogded scar



recroslloare



bgi lhewe



robotduan



ymrao

2 Read and write the words.

- 1 She writes stories for newspapers.
- 2 He's the most important man in town.
- 3 She takes photos.
- 4 They play music.
- 5 You speak into this.
- 6 Four fairground rides:

journalist

1 Match the questions with the answers.

- | | |
|---|---|
| 1 Are you eleven? | a <input type="checkbox"/> Yes, it is. |
| 2 What's your favourite colour? | b <input type="checkbox"/> Ben, of course. |
| 3 When do you get up in the mornings? | c <input type="checkbox"/> Yes, I do. |
| 4 Where do you go on your holidays? | d <input type="checkbox"/> Blue, definitely. |
| 5 Who is your best friend? | e <input type="checkbox"/> Sometimes, when he's scared of silly things. |
| 6 Do you like going on adventures with Ben? | f <input type="checkbox"/> Half past seven. |
| 7 Does Ben ever make you angry? | g <input type="checkbox"/> No, I'm ten. |
| 8 Is it fun being an Explorer? | h <input type="checkbox"/> I go to the beach. |

2 Read and complete the questions.

- 1 How old are you?
- 2 _____ do you live?
- 3 _____ you got any brothers or sisters?
- 4 _____ your favourite colour red?
- 5 _____ your school got a uniform?
- 6 _____ is your favourite subject?
- 7 _____ do you get home from school?
- 8 _____ you tell your best friend everything?



3 Answer the questions from Activity 2 about yourself.

- 1 _____
- 2 _____
- 3 _____
- 4 _____
- 5 _____
- 6 _____
- 7 _____
- 8 _____

1 Remember the song. Write the words in order.

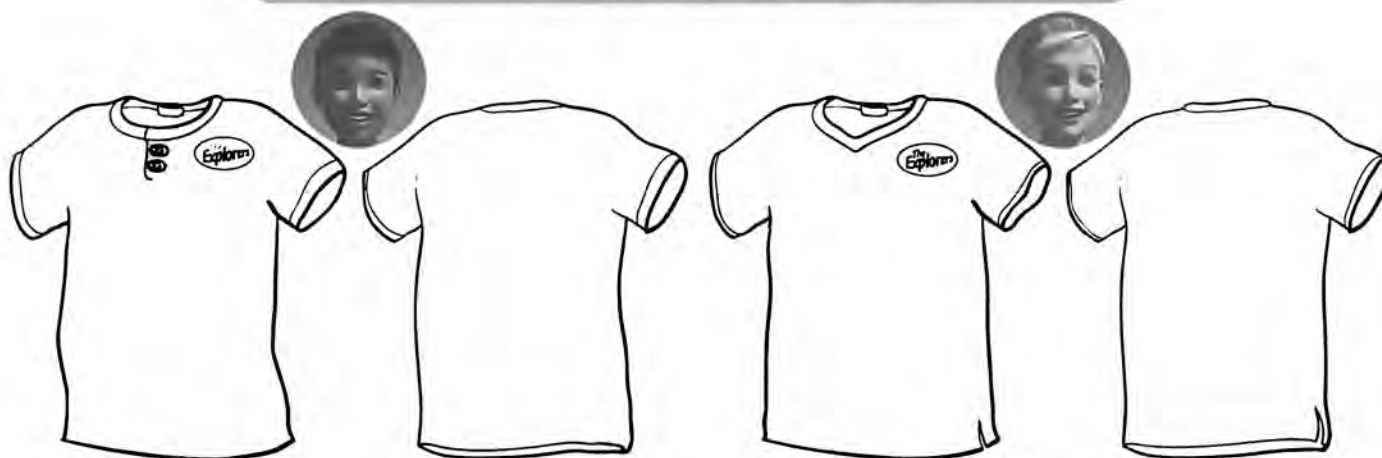
fun. / Here / they / ~~The~~ / come. / and /
Adventure / and / Lucy / ~~Explorers~~ / Ben.

stars. / Ben / are. / Here / The / and /
Action / they / Lucy. / Explorers.

The Explorers.

2 Is it Ben or Lucy in the song? Write the sentences on the T-shirts.

I find a lot of treasure. I like adventure.
I love exploring things. I'm not scared of anything.



3 Answer the questions.

Are you an Explorer?

- 1** Do you like adventure? _____
- 2** Do you like exploring things? _____
- 3** Do you like exciting things? _____
- 4** Are you scared of anything? _____

Key

Q 1-3: yes = 1 point, no = 0 points

Q 4: no = 1 point, yes = 0 points

4 points: You're a true Explorer,
just like Ben and Lucy.

3 points: You're nearly an Explorer.

1-2 points: You aren't an Explorer
at the moment.

0 points: You aren't really
an Explorer.

CD 1
10

What did Emma do at the party? Listen and tick (✓).



2 Read and complete the questions.

- | | |
|-----------------------------------|--------------------------------|
| 1 What <u>was</u> the party like? | 4 _____ there a barbeque? |
| 2 _____ there a band? | 5 _____ you have a lot of fun? |
| 3 _____ you dance? | 6 _____ there dodgems too? |

3 Write questions for the answers.

1 What did you do last night _____ ?

Last night? I watched TV.

2 _____ ?

I watched a film.

3 _____ ?

Yes, it was a really good film.

4 _____ ?

No, I didn't watch the match. I don't like football.

5 _____ ?

No, I didn't do my homework. I'm going to do it at the weekend.

6 _____ ?

I went to bed at about 10 o'clock.

1 Think! Remember the story. Put the sentences in order.

- ☐ Mr Davidson tells them about a king.
- ☒ 1 The children tell Mr Davidson about their adventure.
- ☐ Mr Davidson shows the children a map.
- ☐ Mr Davidson finds a symbol on the statue.
- ☐ Horax phones Zelda.
- ☐ The children see the symbol and read a rhyme on the map.

2 Read and write the words.

go rhyme quiz is know find

Study the map, so then you ⁽¹⁾ know the places where you have to ⁽²⁾ _____
 When you get there, look and ⁽³⁾ _____ a line like this to make a ⁽⁴⁾ _____
 The lines together make a ⁽⁵⁾ _____ to tell you where the treasure ⁽⁶⁾ _____

3 Think! The pictures on the map tell Ben and Lucy where to look. Look, guess and write sentences. Use words from the box.

school library zoo lake station museum concert hall
 castle statue art gallery restaurant planetarium

1



I think they have to
 find a museum.

2



3



4



5



6



1 Match the rhyming words.



noise



rhyme



shoe



toe



cheese



trees



snow



boys



time



glue

2 ^{CD 1}₁₃ **Listen, say and check your answers.**

3 Think! Which one is different in each group? Read, think and circle.

- | | | | | |
|---|------------|-------------------|--------------|---------------|
| 1 | dodgem car | <u>microphone</u> | roundabout | big wheel |
| 2 | code | book | newspaper | treasure |
| 3 | journalist | mayor | photographer | rollercoaster |
| 4 | had | opened | wanted | used |
| 5 | famous | exciting | reading | dangerous |

4 Colour the bricks to make sentences. Write in the missing words.

| | | | |
|---|------------------|--------------|----------------------|
| 1 | <u>Does</u> your | you go on | in a band? |
| 2 | your parents | TV | yesterday? |
| 3 | Where | brother play | the weekend? |
| 4 | you watch | you do at | Spanish? |
| 5 | did | speak | holiday last summer? |

1

In the museum

1 Complete the words. Then draw lines.

a



b



c



d



e



1 s w o r d

2 h _ l m _ t

3 s _ i e _ d

4 b o _ a n d a r r _ w

5 _ n i _ h t

6 n _ c k l a _ e

7 c r o _ n

8 b e _ t

9 q _ e e _

10 b _ a _ e l e t

f



g



h



i



j



2 Look, read and number the sentences.

1



2



3



4



5



6



- a ☒ 2 She's wearing a dress, a crown and two bracelets.
- b ☐ He's wearing a helmet. He's carrying a shield and a bow and arrow.
- c ☐ He's wearing a helmet. He's carrying a shield and a sword.
- d ☐ She's wearing a dress with a belt, a crown and a bracelet.
- e ☐ She's wearing a dress, a crown, a necklace and a bracelet.
- f ☐ He's carrying his helmet. He's wearing his sword on his belt.

1 Write the sentences under the pictures.

I must drink more water. I mustn't touch my sister's CDs.
I must take off my shoes in the house. I mustn't eat too much ice cream.
I must do my homework. I mustn't run in the living room.



I mustn't run in the
living room.



2 Read and write *must* or *mustn't* and a word from the box.

shout keep use wear drink buy

- 1 I must wear a helmet when I ride my bike. It keeps my head safe.
- 2 I _____ in the house when my baby brother is sleeping.
- 3 I _____ water from the lake. It's dirty.
- 4 I _____ the dog on his lead. I don't want him to chase cats.
- 5 I _____ a new T-shirt. I've got too many already!
- 6 I _____ my camera here. The sign says 'No photos'.

What must or mustn't you do at home or at school?

Write four sentences: two with *must* and two with *mustn't*.

I must wear school uniform.

- 1 What does the knight say? What mustn't he do in the museum?
Look and write sentences.



1 I mustn't



2




3

- 2 Remember the song. Correct the sentences.

- 1 The bracelets are in the vase.
- 2 The necklaces are flying round.
- 3 The crowns are on the ground.
- 4 The swords are roaring.
- 5 The vase is fighting.
- 6 The lions are shouting.

The bracelets are flying round.

- 3 Describe the scene at the museum.




It's midnight at the museum. The knight is dancing.

Super Minds

Workbook 4

Are you ready to become one of the Super Minds?

This exciting seven-level course, from a highly experienced author team, enhances your students' thinking skills, improving their memory along with their English.

-  Develop language with creative activities including role play and project work
-  Explore social values with lively stories
-  Encourage cross-curricular thinking with fascinating 'English for school' sections

This workbook features a page of activities to accompany each page of the Student's Book.

FREE extra resources can be downloaded from
www.cambridge.org/elt/superminds

| Super Minds Level | CEF Level | Cambridge ESOL exams |
|-------------------|-----------|----------------------|
| Level 6 | A2-B1 | Towards Preliminary |
| Level 5 | A2 | Flyers/Key |
| Level 4 | A1 | Movers |
| Level 3 | | Starters |
| Level 2 | | |
| Level 1 | | |
| Starter | | |

Level 4

Student's Book with DVD-ROM
Workbook
Teacher's Book
Teacher's Resource Book
with Audio CDs

Class Audio CDs
Classware and
Interactive DVD-ROM


Other resources you can use:



ISBN 978 0521 13723 2



ISBN 978 0521 74828 5



ISBN 978 0521 17583 8



CAMBRIDGE
UNIVERSITY PRESS
www.cambridge.org

ISBN 978-0-521-22238-9



9 780521 222389 >