

## **READING AND WRITING WORKBOOK**









Mario Herrera Barbara Hojel







	Note to the Teacher	2
1	F, L, M, S	3
2	P, T, A, N	13
3	D, E, G, O	23
4	C, H, I, U	33
5	R, B, J, Y	43
6	K, W, X, Z, Q, V	53
7	Letters and Words	
8	Reading and Writing	73
9	Reading and Writing	83
	Certificate	91



## Note to the Teache www.rahnamapress.co

After the children can understand and speak English using what they have learned throughout Levels 1 and 2 of Big Fun, we begin working on reading and writing. The children read and write what they know and talk about. This assures that they comprehend what they are reading.

The children begin learning about letters and sounds. They use very basic phonics to sound words out, and a few sight words and rebus pictures for words that would be too difficult to use these basic skills to decipher what they are reading. By both learning these skills and using language that they know, the children are able to feel secure about both reading and writing, and they are able to enjoy the process!

Big Fun's message to children is that reading is easy and fun. Big Fun's goal is for children to enjoy the process as they learn and to understand that the purpose of reading is not just sounding out letters, but understanding what someone else wrote. Children learn that the purpose of writing is to write something so that another person can read it and understand their message.

Big Fun's reading and writing activities in this book keep the children active and having fun as they learn.






# F,L,M,S



Match things that begin with the same sound.




**Purpose:** Children identify things beginning with the same sounds (/f/, ///, /m/, /s/). **Extension:** Say words beginning with sounds of f, f, m, s. Children name or point to things or Picture Cards you display beginning with the same sounds.





## Draw things that begin like lion, monkey, seal, fish.






**Purpose:** Children practice /f/ /l/, /m/, /s/ by drawing things beginning with those sounds. **Extension:** Children name things in the classroom that begin with those sounds.



### Big and small animals have names and make sounds. Big and small letters do, too. Look and say.



Ss

Ff

 $M_{m}$ 




#### Find and circle the letters.



F	Fred	f	after	
S	Sally	S	fish	
M	Mary	m	mom	
L	Lisa		milk	





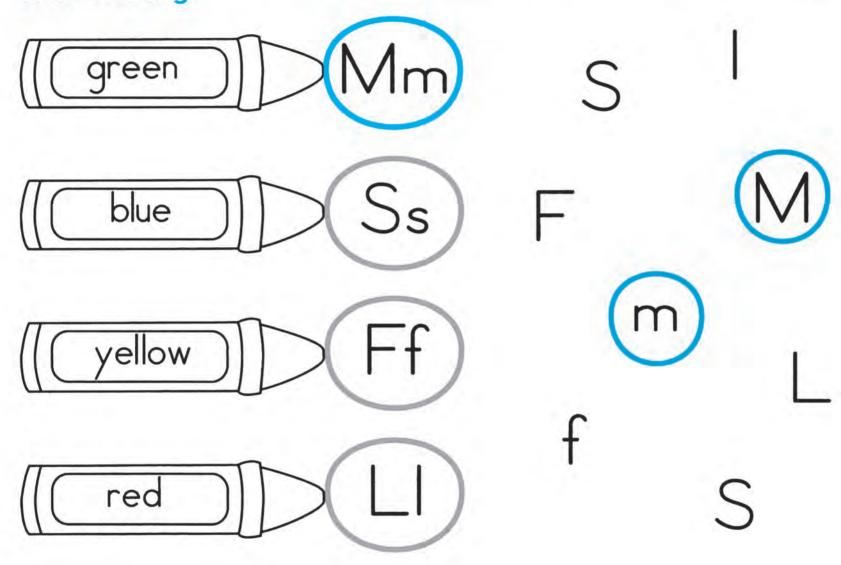


**Purpose:** Children practice sounds and letter names of f, l, m, s. SAY: This is big M and small m. M says /m/. Say /m/. CHILDREN SAY: /m/. Continue with other letters. They connect sounds to symbols (letters) and pictures of things beginning with the same sounds. **Extension:** Show Picture Cards of known vocabulary. Children identify and reproduce beginning sounds.






## Trace circles in color. Find matching letters. Circle the letters by color and say.







## Trace and write. Draw things that begin with the sound of each letter.







#### Trace letters. Use cutouts on page 11 and match to things starting w the same sound.









## Cut out and fold on lines to stand up the firefighter, seal, lion, and mouse. Use with page 10.









For page 91 certificate













# BIG

**READING AND WRITING WORKBOOK** 



**Big Fun** prepares students for a natural and positive experience with language:

- Communication: because young children like to express their interests and ideas
- CLIL: because young children are learning English and so much more
- 21st Century Skills: because young children need to be prepared for the world that awaits them
- Assessment for Learning: because awareness and confidence lead to success.







