

OXFORD



RAHNAMA
P R E S S

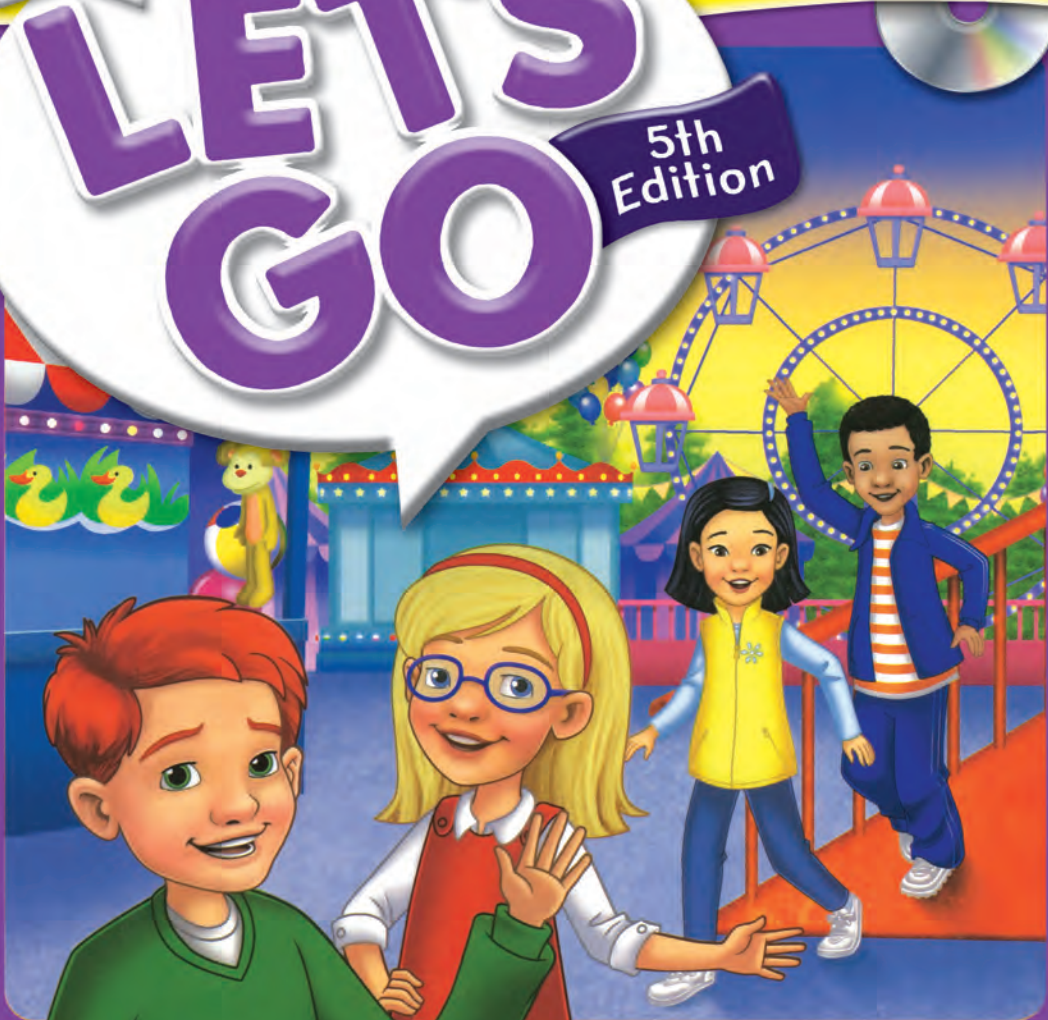
@RAHNAMAPRESS
WWW.RAHNAMAPRESS.COM

6

LET'S GO

5th
Edition

WORKBOOK



Ritsuko Nakata
Karen Frazier
Barbara Hoskins

Unit 1

School Days Let's Talk



A Read and number.



1. ☐ Scott: It's Paula's scarf.
☐ Scott: She's the girl over there.
☒ Kate: Whose scarf is that?
☐ Kate: Which girl is Paula?
2. ☐ Scott: No, it isn't. I think it's Kevin's hat.
☐ Scott: They're hers, too.
☒ Kate: Whose mittens are those?
☐ Kate: Is that her hat?

B Connect and write.

1. Whose hat is that?
It's his.
2. Whose mittens are those?
They're _____.
3. Whose scarf is that?
_____.



C Write.

1. It's her hat. It's hers.
2. That's my coat. That's _____.
3. It's Matt's car. It's _____.
4. Those are my gloves. Those are _____.
5. Is that your scarf? Is that _____?
6. It's Anna's computer. It's _____.

mine
yours
his
hers

D Make sentences. Match and connect.

1. It's Jack's belt.

It's his belt. It's his.



Emily



2. It's Emily's scarf.

_____.



Alex



3. They're Megan's glasses.

_____.



Jack



4. They're Tom's boots.

_____.



Megan



5. It's Alex's watch.

_____.



Tom



Let's Learn



RAHNAMA
P R E S S

@RAHNAMAPRESS
WWW.RAHNAMAPRESS.COM



A Match.

1. watering •

3. feeding •

5. writing •

2. talking •

4. reading •

6. writing •

• a textbook

• the fish

• the plants

• an essay

• on the board

• to the teacher

B Look at A. Write.

1. Which girl is Anna?



She's the girl who is watering
the plants.

2. Which boy is Mark?



He's the boy _____

3. Which girl is Emma?




She's the girl _____

4. Which boy is Bob?



He's the boy _____

C Write True or False.


1. Which girl is Sue?

 She's the girl who is talking to the teacher. True

2. Which girl is Tina?

She's the girl who is reading a textbook. _____

3. Which boy is Tom?

He's the boy who is writing on the board. _____

4. Which girl is Lucy?

She's the girl who is writing an essay. _____

5. Which boy is Mario?

He's the boy who is feeding the fish. _____

6. Which boy is Doug?

He's the boy who is watering the plants. _____

D Look at C. Correct the false sentences.
Tina is the girl who is feeding the fish.

✓ Parent's signature: _____

Let's Learn More



A Look and write.

drinking some water
sitting on a bench

playing a game
talking on his cell phone

reading a magazine
walking in the park



talking on his cell
phone











B Unscramble and match.

1. it started to rain / in the park / was walking / when / She
She was walking in the park when it started to rain.




2. was sitting / it started to rain / on a bench / He / when



3. on his cell phone / He / it started to rain / when / was talking



C Read and write.



What was he doing when it started to rain?

1. He was playing a game when it
started to rain.

3. He was

What was she doing when it started to rain?

2. She was

4. She was

D Answer the questions.



What was she doing when she heard the noise?

She was



What was he doing when he saw the skunk?

He was

Oxford University Press is the world's authority on the English language.

As part of the University of Oxford, we are committed to furthering English language learning worldwide.

We continuously bring together our experience, expertise and research to create resources such as this one, helping millions of learners of English to achieve their potential.



OXFORD
UNIVERSITY PRESS

www.oup.com/elt



RAHNAMA
P R E S S

@RAHNAMAPRESS
WWW.RAHNAMAPRESS.COM



Let's talk. Let's learn. Let's Go!

Energize your English classes with the trusted methodology of **LET'S GO**.

LET'S GO is full of fun, collaborative activities that get students talking in English from the very beginning.


- NEW** **Animated videos:** conversations, songs, and chants create excitement in class and motivate students to speak in English
- NEW** **Teacher's Resource Center:** Online Practice and an extensive online library of easy-to-access teaching resources help get the most out of each class
- NEW** **Can-do statements:** can-do statements with supporting activities allow students to measure their progress
- NEW** **Reading texts:** engaging texts build students' confidence in phonics and reading comprehension
- NEW** **Let's Begin series:** a two-level introductory course provides the perfect building blocks for learning English

Students

- **Student Book**
- **Workbook**
Online Practice
- **Online Play**
Student's Website

Teachers

- **Teacher's Pack**
Classroom Presentation Tool,
Teacher's Guide, and Teacher's
Resource Center
- **Class Audio CDs**
- **Teacher Cards**



ISBN 978-0-19-404987-0

