



**RAHNAMA**  
P R E S S

@RAHNAMAPRESS  
WWW.RAHNAMAPRESS.COM

**Mario Herr**  
**Christopher Sol C**

# BIG

## ENGLISH



**2ND EDITION**  
**WORKBOOK**

**2**

# BIG

## ENGLISH

2

**2ND EDITION**  
**WORKBOOK**

## Contents

1	In My Classroom .....	2
2	My Games .....	12
3	In My House .....	22
	<b>Checkpoint   Units 1–3</b> .....	32
4	In My Town .....	34
5	My Dream Job .....	44
6	My Day .....	54
	<b>Checkpoint   Units 4–6</b> .....	64
7	My Favorite Food .....	66
8	Wild Animals .....	76
9	Fun All Year .....	86
	<b>Checkpoint   Units 7–9</b> .....	96
	<b>Extra Grammar Practice</b> .....	98





# In My Classroom

## Vocabulary

 **1 Listen and number.**



**2 Look at 1. Write.**

cutting    gluing    listening    ~~coloring~~    using    writing

- 1 They're coloring the picture.
- 2 She's \_\_\_\_\_ her name.
- 3 They're \_\_\_\_\_ to a story.
- 4 She's \_\_\_\_\_ shapes.
- 5 He's \_\_\_\_\_ the computer.
- 6 He's \_\_\_\_\_ shapes.



**3** Listen and sing. Then match and write.

**a**



**b**



Peter

**c**



**d**



## Here's My Classroom!

Look! Here's my classroom.  
And here are my friends!  
Peter, Sarah, and Timothy,  
Penny, Jack, and Jen!

Peter is **cutting paper**.  
Penny is **writing her name**.  
Sarah is listening to a story,  
And Jack is playing a game.

Timothy is **counting**.  
Jen is **gluing**.  
We have fun and learn a lot.  
What are your friends doing?

**4**

Draw your classroom. Then say.



How did I do?





## 5 Read and write.

### What's Maria Doing?

What's Maria doing?

No, she isn't. She's using the computer.

She's cutting paper.

No, she isn't. Look.

Now Maria is writing on the board.

Maria

- 1 How many Marias are there in the class?  
There are \_\_\_\_\_ Marias.
- 2 What is one Maria doing?  
She's \_\_\_\_\_ and \_\_\_\_\_.
- 3 What is the other Maria doing?  
She's \_\_\_\_\_.



What do you like doing? Read and circle.

using the computer    writing    reading  
listening    cutting    gluing  
watching a movie    playing a game



## 6 Look and match. Then say.

1 What's she doing?  
She's listening to a story.

a



2 What are they doing?  
They're watching a movie.

b



3 What's he doing?  
He's gluing shapes.

c



## 7 Find the words. Circle.

coloring  
listening

counting  
playing

~~cutting~~  
using

gluing  
writing

e	s	d	x	d	g	d	v	m	c
m	i	n	g	i	l	u	r	e	o
n	g	a	t	f	a	s	g	k	u
g	o	p	l	a	y	i	n	g	n
c	o	l	o	r	i	n	g	e	t
u	n	g	t	u	n	g	l	d	i
t	g	o	i	f	g	a	u	g	n
t	l	i	s	t	e	n	i	n	g
i	s	w	r	i	t	i	n	g	a
n	p	a	e	n	t	t	g	i	t
g	i	f	o	i	a	s	f	n	o



What's he/she **doing**? He's /She's **reading** a book.

What **are** they **doing**? They're **gluing** pictures.

## 8 Look and write.



are they (x2)    He's (x2)    She's    They're (x2)    What's he (x2)    What's she

- 1 What \_\_\_\_\_ doing? \_\_\_\_\_ listening.
- 2 \_\_\_\_\_ doing? \_\_\_\_\_ cutting.
- 3 \_\_\_\_\_ doing? \_\_\_\_\_ coloring.
- 4 What \_\_\_\_\_ doing? \_\_\_\_\_ playing a game.
- 5 \_\_\_\_\_ doing? \_\_\_\_\_ counting.

**9 Look and match.**



- a** gluing      **b** playing      **c** reading      **d** writing

**10 Look at 9. Write the answers.**

- |                               |                    |
|-------------------------------|--------------------|
| <b>1</b> What are they doing? | They _____ a book. |
| <b>2</b> What's he doing?     | He _____ shapes.   |
| <b>3</b> What's she doing?    | She _____ numbers. |
| <b>4</b> What are they doing? | They _____ soccer. |

How many pictures are there? **There's** one picture.

How many books are there? **There are** three books.




**11 Look at 8. Read and ✓.**




- |                    |                                    |  |
|--------------------|------------------------------------|--|
| <b>1</b> There are | <input type="checkbox"/> one ball. | <input type="checkbox"/> four backpacks. |
| <b>2</b> There's   | <input type="checkbox"/> one ball. | <input type="checkbox"/> four backpacks. |






## 12 Write the words and the number.




equals (x2)    minus    plus




1  +  =   
6 pencils    \_\_\_\_\_    6 pencils    \_\_\_\_\_     pencils

2  -  =   
10 soccer balls    \_\_\_\_\_    5 soccer balls    \_\_\_\_\_     soccer balls

## 13 Listen and read. Write + or -, =, and the number.

1     minus        equals      
14 apples    minus    8 apples    equals     apples.

2     plus        equals      
10 markers    plus    2 markers    equals     markers.

3     plus        equals      
6 shapes    plus    8 shapes    equals     shapes.

**14 Find and circle th.**

ss ff t wh  
v ff th w  
zz h ch z

**15 Read and circle th.**

1 bath 2 path 3 this 4 that

**16 Match the words with the same sounds.**

1 they a thin  
2 math b then

**17 Listen and chant.**

There are three crocodiles  
Taking a bath.  
They have thin mouths,  
But big teeth!  
Look out! Look out!





**18 Read and match. Then say.**

- 1 May I use the markers now?
- 2 Yes. Sit down, Mark. It's your turn.
- 3 It's fun taking turns!



**19 Read and write.**

fun   Let's   May   now

- Anita:** \_\_\_\_\_ I use the computer \_\_\_\_\_?
- Sam:** Yes! \_\_\_\_\_ take turns.
- Anita:** OK. It's \_\_\_\_\_ taking turns!

## 20 Look and write. Use the correct form of the verb.

draw   play   sing   use



1 What's she doing?

She's \_\_\_\_\_ a song.

3 What's he doing?

He's \_\_\_\_\_ on the board.

2 What are they doing?

They're \_\_\_\_\_ a game.

4 What are they doing?

They're \_\_\_\_\_ computers.

## 21 Count and write. Use **is** or **are**.

Our Classroom	
computer	
chairs	
boys	
girls	
teacher	

1 There is 1 computer.

2 There \_\_\_\_\_ chairs.

3 There \_\_\_\_\_ boys.

4 There \_\_\_\_\_ girls.

5 There \_\_\_\_\_ teacher.





**just got BIGGER.**

**Big English 2nd edition** builds on the firm foundations and big ideas of the first edition and brings exciting new features and components to help young learners progress and communicate confidently.

Three academic pillars prepare students for the challenges they will find in today's world:

- **CLIL** motivates students to explore and enquire, by integrating meaningful content from other areas.
- **21st century skills** empower students to get ahead in a changing world: collaborating, communicating, thinking critically and working creatively.
- **Assessment for Learning** develops the confidence students need to succeed in English and in life.

**Think BIG! Dream BIG!**

[English.com/BigEnglish2](http://English.com/BigEnglish2)



	CEFR	GSE	YLE
LEVEL 1	<A1	14-27	Starters
LEVEL 2	<A1/A1	17-33	Starters
LEVEL 3	A1/A2	20-37	Movers
LEVEL 4	A2/A2+	23-40	Movers
LEVEL 5	A2/B1	26-44	Flyers
LEVEL 6	A2+/B1	29-47	Flyers

ISBN 978-1-292-23325-3

