

# AMERICAN Chatterbox WORKBOOK



DEREK STRANGE


## Unit 1

page c

### ① Complete the sentences.

Choose one word from the box.

's   are   here   there





### ② Read and match.


Write the letter.

1. Don't eat the chocolates. ☐ b

2. Don't come in. ☐

3. Don't eat my ice cream cone. ☐





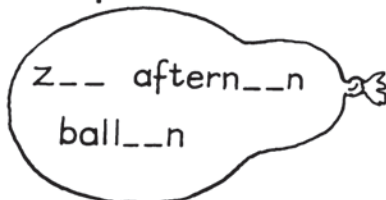
③ **Read and match.**

- |                                      |                         |
|--------------------------------------|-------------------------|
| 1. There's a box of chocolates . . . | . . . on the table.     |
| 2. There's a soccer ball . . .       | . . . under the table.  |
| 3. There's a pair of shoes . . .     | . . . near the coat.    |
| 4. There are four books . . .        | . . . on the bed.       |
| 5. There's a bag . . .               | . . . on the newspaper. |
| 6. There are two comic books . . .   | . . . under the parrot. |
| 7. There's a kite . . .              | . . . under the bed.    |
| 8. There's an airplane . . .         | . . . in a box.         |

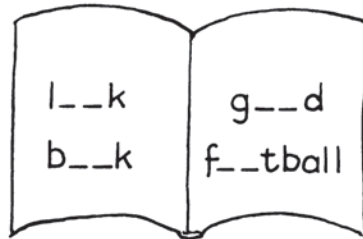
- ④ ● Listen to your teacher.  
● Listen to the **oo** sound in the words.



- Repeat the words.  
● Now complete these words.



book



- Say the words.

⑤ Where's the monkey?

Choose: *in, on, under* or *near*.



1.  in/on the car



2.  on/under the table



3.  near/on a window



4.  under/on the bicycle



5.  near/on the airplane



6.  in/under a box




⑥ Answer the questions.


1. Where's your bag? It's under my desk.
2. Where's your pen? \_\_\_\_\_
3. Where's your ruler? \_\_\_\_\_
4. Where are your books? \_\_\_\_\_


⑦ Complete the crossword puzzle.


Across →


Down ↓


1. 


5. 


6. 

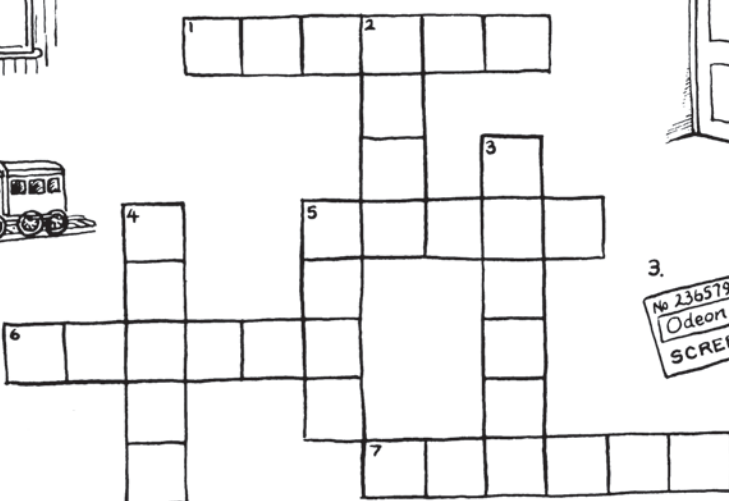
7. 

2. 

3. 

4. 







5. 



## Unit 2

page fi

① How many? Write the answers.

1.  = nineteen
2.  = \_\_\_\_\_
3.  = \_\_\_\_\_
4.  = \_\_\_\_\_
5.  = \_\_\_\_\_
6.  = \_\_\_\_\_

② How many? Write the answers.



1. How many chocolates are there in this box?

There are \_\_\_\_\_



2. How many bottles are there on this table?

\_\_\_\_\_




3. How many children are there in this picture?

\_\_\_\_\_



4. How many apples are there under the tree?

\_\_\_\_\_



③ Complete the sentences.

1. The doll is number sixty - one .
2. The car is number \_\_\_\_\_ .
3. The big book is number \_\_\_\_\_ .
4. The bottle is number \_\_\_\_\_ .
5. The kite is number \_\_\_\_\_ .
6. The train is number \_\_\_\_\_ .
7. The monkey is number \_\_\_\_\_ .
8. The ball is number \_\_\_\_\_ .
9. The airplane is number \_\_\_\_\_ .

- ④ ● Listen to your teacher.  
● Listen to the *ou* sound in the words.

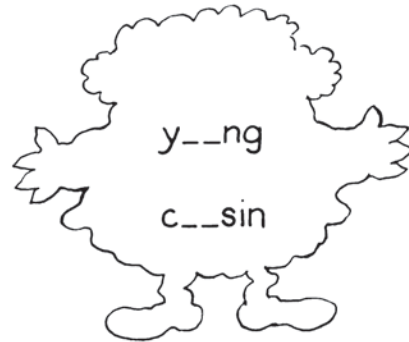
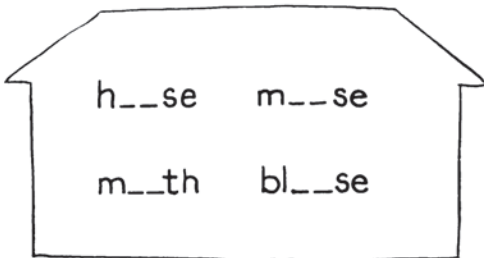


house



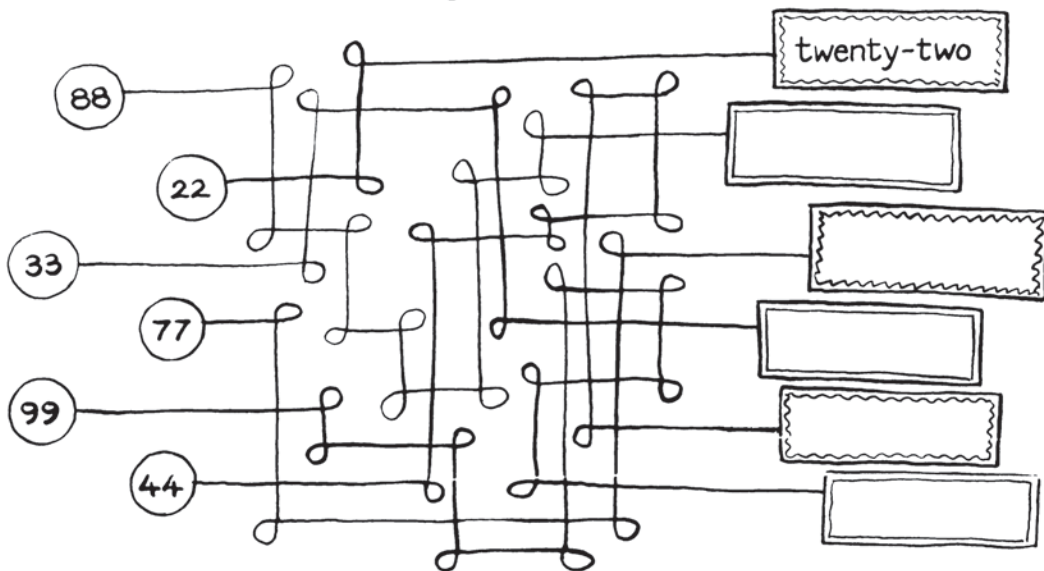
Annie is young

- Repeat the words.  
● Now complete these words.




- Say the words.

- ⑤ Write the numbers on the right tickets.





⑥ Choose: *through* or *over*.



1.  through/over the window

2.  through/over the wall

3.  through/over the door

⑦ Find the numbers.


Complete the puzzle.

one	+	Six	+	<input style="width: 40px; height: 20px;" type="text"/>	→	Seventeen
+		+		+		
two	+	<input style="width: 40px; height: 20px;" type="text"/>	+	eight	→	twenty
+		+		+		
<input style="width: 40px; height: 20px;" type="text"/>	+	two	+	one	→	thirteen
↓		↓		↓		
thirteen		eighteen		nineteen		

6

5

4



10

1

2

8

9

3

## Unit 3

page ni



### ① Choose the right word.

1. There's some/one orange.

2. There's some/one milk.

3. There's some/one cheese.

4. There's some/one egg.

5. There's some/one water.

6. There's some/one butter.

7. There's some/one flour.

8. There's some/one banana.

② What can you see inside the refrigerator?

Write the answers.



1. I can see a bottle of water inside the refrigerator.

2. \_\_\_\_\_

3. \_\_\_\_\_

4. \_\_\_\_\_

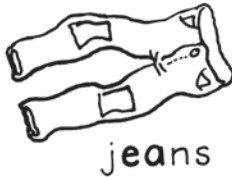
5. \_\_\_\_\_

6. \_\_\_\_\_

7. \_\_\_\_\_

8. \_\_\_\_\_

- ③ ● Listen to your teacher.  
● Listen to the *ea* sound in the words.

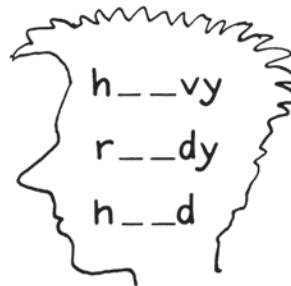
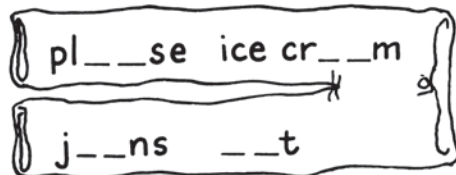


jeans



head


- Repeat the words.  
● Now complete these words.



- Say the words.

- ④ Complete the sentences.  
Choose one word from the box.

robbers girl boys  
detective man



- The \_\_\_\_\_ is near the café.
- The \_\_\_\_\_ are on the street.
- The \_\_\_\_\_ is next to the taxi.
- The \_\_\_\_\_ is on the street.
- The \_\_\_\_\_ are inside the bank.






⑤ Answer the questions.

1. Can you sing the Happy birthday song? \_\_\_\_\_
2. Can you play the violin? \_\_\_\_\_
3. Can you play the piano? \_\_\_\_\_
4. Can you play the triangle? \_\_\_\_\_

⑥ Find the words.

butter	cheese	flour	jelly	milk	sugar	pizza
coffee	chocolates	cake	banana	orange	egg	



# AMERICAN Chatterbox

**American Chatterbox** is a four-part beginner's series  
for children learning English.

## **American Chatterbox Workbook**



reinforces language presented in the Student  
Book through a variety of simple tasks



develops reading and writing skills



is designed for individual use, either in class or  
for homework



## **American Chatterbox Level 2 components**

Student Book • Workbook • Teacher's Book • Cassette

ISBN 0-19-434596-3



9 780194 345965